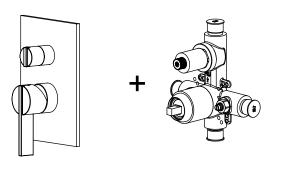


UPC

145.2100 | Tub / Shower Trim Set With Pressure Balance Valve & 2-Way Diverter with Integrated Volume Control



Valve

[PBV1005A**]

SPECIFICATIONS:

- Includes Pressure balance valve (PBV1005A**) w/ service stops
- Lift Handle to control volume. Turn left for hot, right for cold.
- Small knob controls 2-way water diversion
- Pressure Balance Valve Flow Rate 5.5 GPM @ 60 PSI
- Extension Available PBV.2100E**

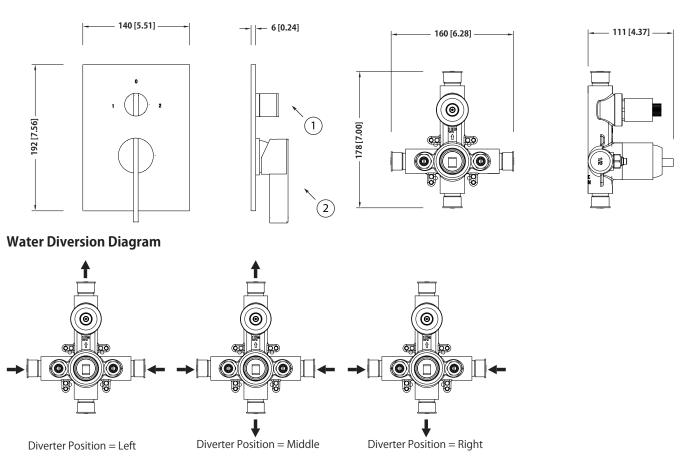
See Spec Sheet For PBV1005A For Detailed Information On Valve.

Technical Diagram

Trim

[145.2100T**]

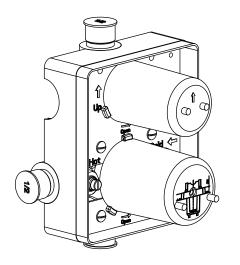
** Denotes Finish (CP, BN, etc.)





PBV1005A | Pressure Balance Valve With Integrated 2-Way Diverter Page 1 of 2





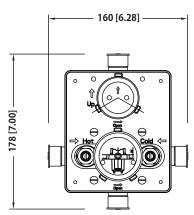
SPECIFICATIONS:

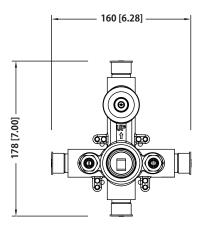
- Lift Handle to control volume. Turn left for hot, right for cold.
- Knob controls 2-way water diversion shared output.
- Pressure Balance Valve Flow Rate 5.5 GPM @ 60 PSI
- Extension Available PBV.2100E**

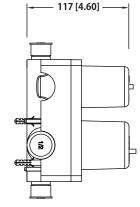
STANDARDS:

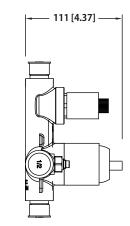
• ASME A112.18.1 / CSA B125.1

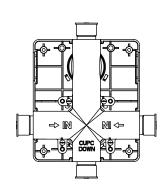
Technical Diagram

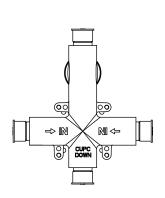














UPC

PBV1005A | Pressure Balance Valve With Integrated 2-Way Diverter Page 2 of 2

Water Diversion Diagram

