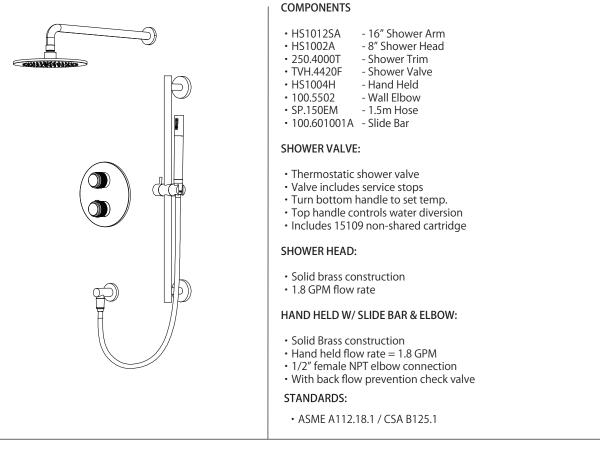




250.7100 | Two Output Shower W/ Rain Hand , Hand Held & Slide Bar



See individual component specification sheets on following pages for further details.

Legislation Compliance







Universal Fixtures[™]

HS1012SA | Round Shower Arm - 400mm - 16"



- Solid Brass Shower Arm
- With Sliding Flange

FAST SHIP FINISHES :

Chrome - HS1012SACP / Brushed Nickel - HS1012SABN

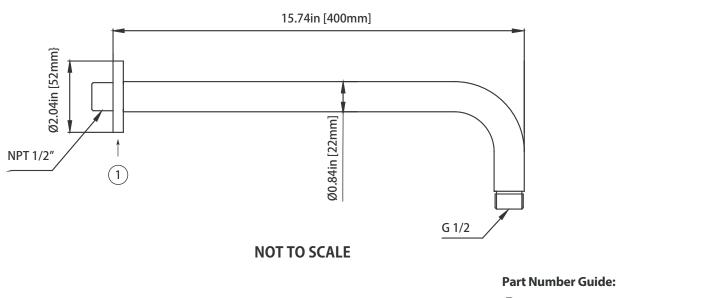
Legislation Compliance

ZeroDrip Technology





Technical Diagram



1 Flange - HS1002SA-1253CP - Chrome HS1002SA-1253BN - Brushed Nickel



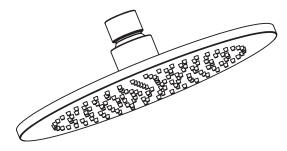


Universal Fixtures[™]

HS1002A | 8" Brass Shower Head

SPECIFICATIONS:

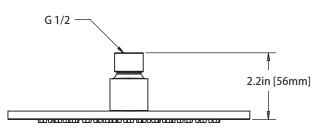
- Solid Brass Shower Head
- Scrub rubber nozzles to easily clean water sediment
- 1.8 GPM Flow Rate



Legislation Compliance



Technical Diagram

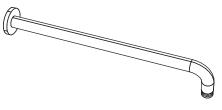


ZeroDrip Technology



MATCHING SHOWER ARMS:

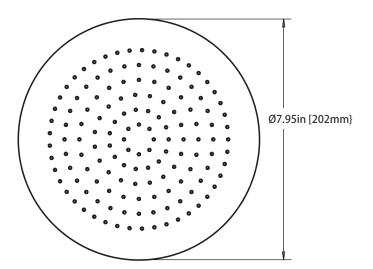
1) HS1012SA (16" Wall Mount Shower Arm)



2) HS1002SA (12" Wall Mount Shower Arm)



3) 100.12CSA (10" Ceiling Mount Shower Arm)



Critical Dimensions in Inches [mm]





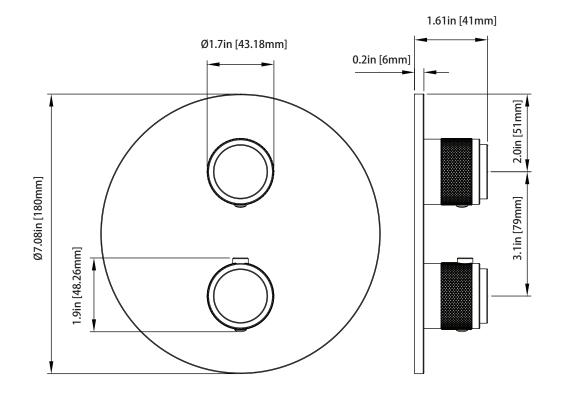
250.4000T | Thermostatic Shower Trim



- Solid Brass construction
- Valve not included trim only
- Turn bottom handle to control temperature.
- Turn top handle to divert water & control volume



Technical Diagram





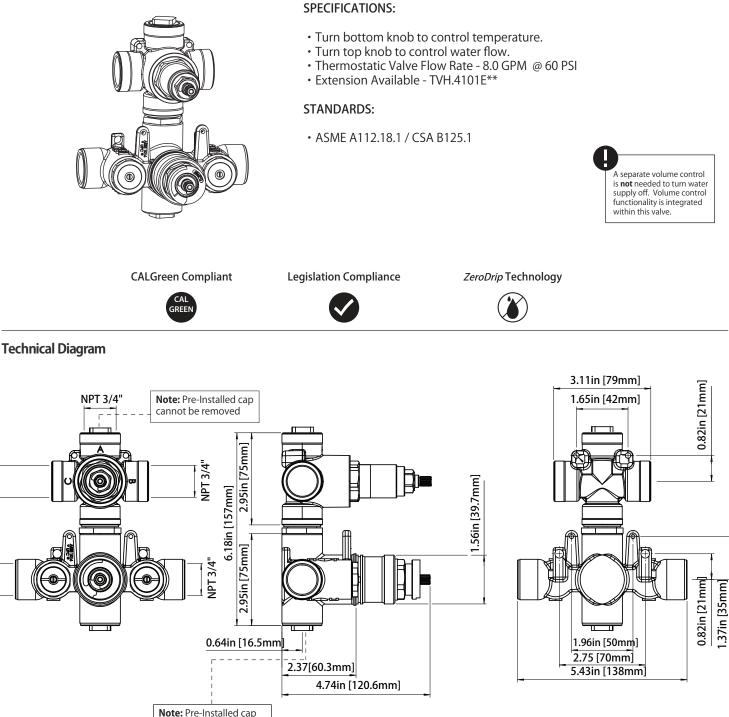


Universal Fixtures

тм

UPC

TVH.4420F | 3/4" Thermostatic Valve With 2-Way Diverter & Integrated Volume Control Page 1 of 2



cannot be removed unless a separate volume control or diverter is

used

NPT 3/4"

VPT 3/4'







UPC

TVH.4420F | 3/4" Thermostatic Valve With 2-Way Diverter & Integrated Volume Control Page 2 of 2

TWO OUPTUT - CAL-GREEN - NO SHARED PORT OPERATION

Diverter Cartridge # - **15109** (Included)

Total 3 Positions as defined below, with **only** 1 port active at one time.

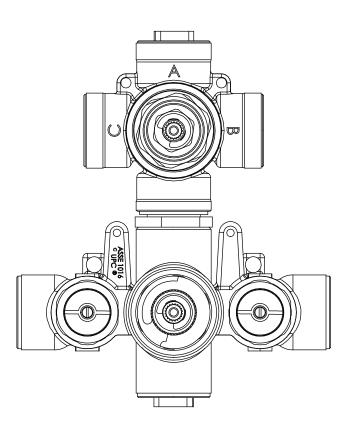
- Position 0 Off No Water Flow
- Position 1 Output B Activated
- Position 2 Output C Activated

TWO OUPTUT - SHARED PORT OPERATION

Diverter Cartridge # - **15103** (Not Included)

Total 4 Positions as defined below, with 2 ports active at one time.

- Position 0 Off No Water Flow
- Position 1 Output B Activated
- Position 2 Output B+C Activated
- Position 3 Output C Activated

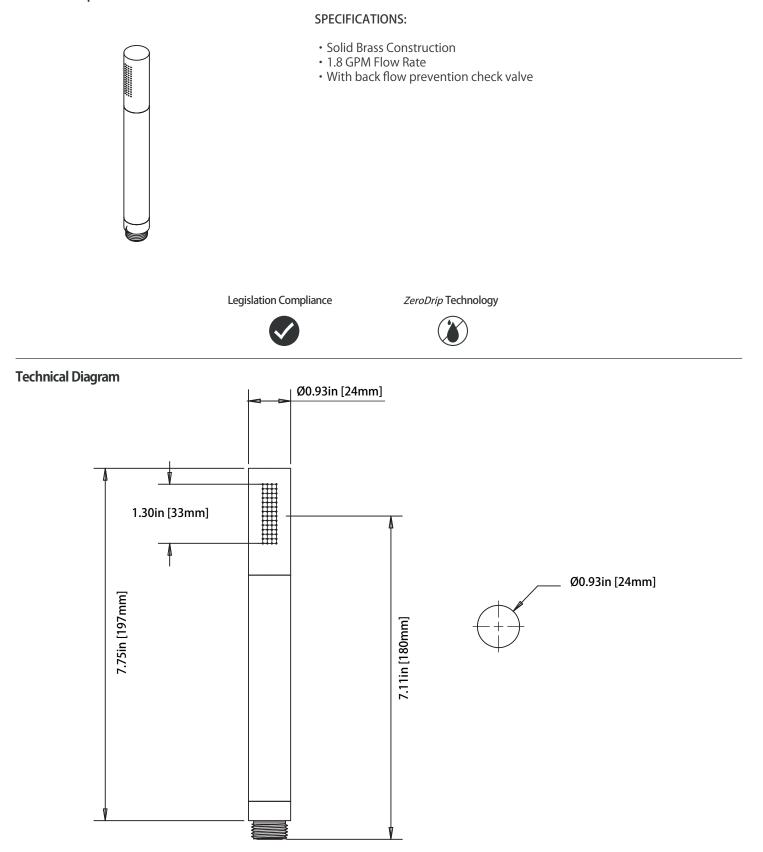








HS1004H | Solid Brass Hand Shower

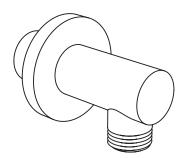








100.5502 | Wall Elbow



SPECIFICATIONS:

- Solid Brass construction
- 1/2" female connection with adjustment
- Includes check valve with back-flow prevention

FAST SHIP FINISHES :

Chrome - 100.5505CP / Brushed Nickel - 100.5505BN

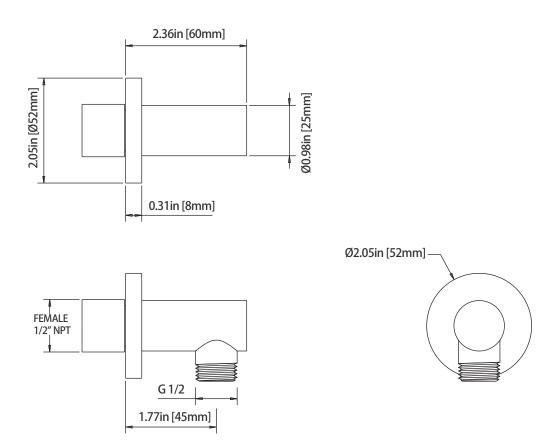
Legislation Compliance





ZeroDrip Technology

Technical Diagram









SP.150EM | Easy Maneuver Hose

SPECIFICATIONS:

- Stainless steel construction
- G-1/2" connection
- 1.5m length

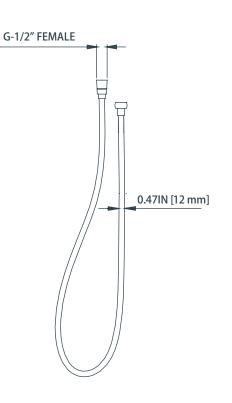
Legislation Compliance





ZeroDrip Technology

Technical Diagram









100.601001A | Slide Bar

