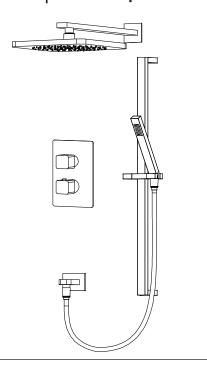


196.7100 | Two Output Shower W/ Rain Head & Hand Held



COMPONENTS

HS1050
HSB.10C
196.4000T
TVH.4420F
HS1006H
196.5505
SP.150EM
160.601003A
- 15" Shower Arm
Shower Head
Shower Valve
Hand Held
Wall Elbow
SP.150EM
Slide Bar

SHOWER VALVE:

- Thermostatic shower valve
- Valve includes service stops
- Turn bottom handle to set temp.
- Top handle controls water diversion
- Includes 15109 non-shared cartridge

SHOWER HEAD:

- · Solid brass construction
- 1.8 GPM flow rate

STANDARDS:

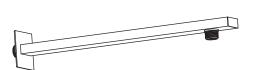
• ASME A112.18.1 / CSA B125.1

See individual component specification sheets on following pages for further details.





HS1050 | Square Shower Arm - 15"



SPECIFICATIONS:

- Solid Brass Shower Arm
- With Fixed Flange

FINISHES:


• Chrome - HS1050CP / Brushed Nickel - HS1050BN

Legislation Compliance



ZeroDrip Technology

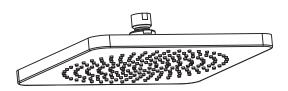








HSB.10C | 10" Brass Shower Head



SPECIFICATIONS:

- Solid Brass Shower Head
- Scrub rubber nozzles to easily clean water sediment
- 1.8 GPM Flow Rate
- 200 Nozzles
- Use with HS1050 Shower Arm

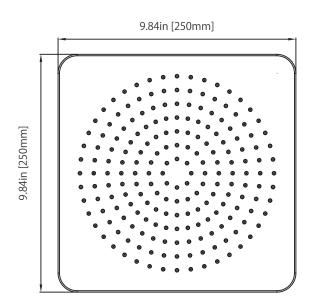
Legislation Compliance



ZeroDrip Technology



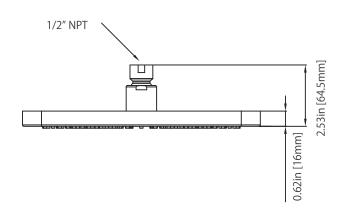
Technical Diagram



MATCHING SHOWER ARM:

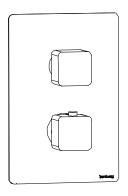
1) HS1050 (15" Wall Mount Shower Arm)







196.4000T | Thermostatic Shower Trim



SPECIFICATIONS:

- Solid Brass construction
- Valve not included trim only
- Turn bottom handle to control temperature.
- Turn top handle to divert water & control volume

Belgian Mirror Finish

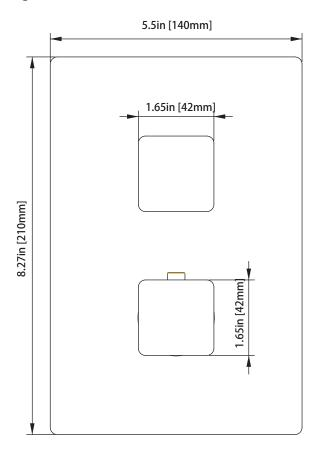
Legislation Compliance

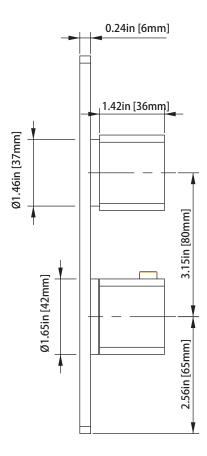
ZeroDrip Technology











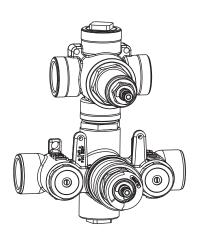




Universal Fixtures

TVH.4420F | 3/4" Thermostatic Valve With 2-Way Diverter & Integrated Volume Control Page 1 of 2





SPECIFICATIONS:

- Turn bottom knob to control temperature.
- Turn top knob to control water flow.
- Thermostatic Valve Flow Rate 8.0 GPM @ 60 PSI
- Extension Available TVH.4101E**

STANDARDS:

• ASME A112.18.1 / CSA B125.1

A separate volume control is **not** needed to turn water supply off. Volume control functionality is integrated within this valve.

CALGreen Compliant

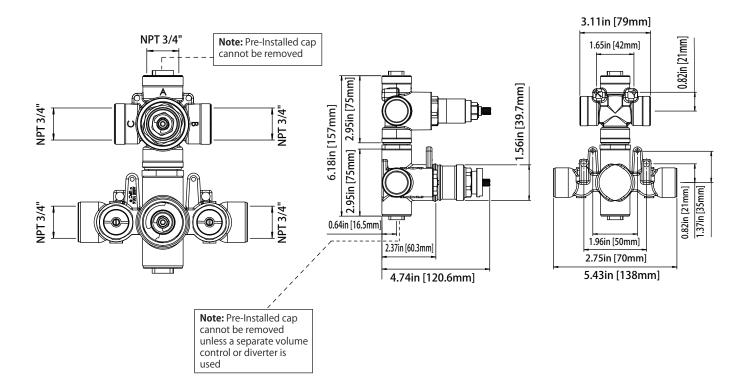


Legislation Compliance



ZeroDrip Technology







TVH.4420F | 3/4" Thermostatic Valve With 2-Way Diverter & Integrated Volume Control Page 2 of 2



TWO OUPTUT - CAL-GREEN - NO SHARED PORT OPERATION

Diverter Cartridge # - 15109 (Included)

Total 3 Positions as defined below, with **only** 1 port active at one time.

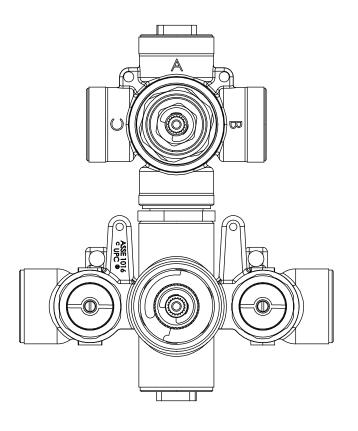
- Position 0 Off No Water Flow
- Position 1 Output B Activated
- Position 2 Output C Activated

TWO OUPTUT - SHARED PORT OPERATION

Diverter Cartridge # - 15103 (Not Included)

Total 4 Positions as defined below, with 2 ports active at one time.

- Position 0 Off No Water Flow
- Position 1 Output B Activated
- Position 2 Output B+C Activated
- Position 3 Output C Activated

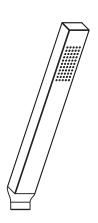




HS1006H | Solid Brass Hand Shower



- Solid Brass Construction
- 1.8 GPM Flow Rate
- With back flow prevention check valve

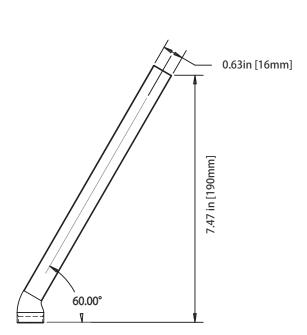


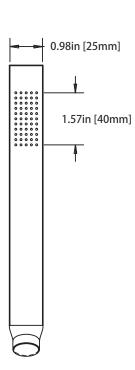
Legislation Compliance





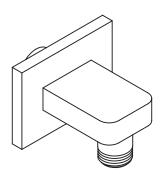








196.5505 | Wall Elbow



SPECIFICATIONS:

- Solid Brass construction
- 1/2" female connection with adjustable slide on installation
- Includes check valve with back-flow prevention

FINISHES:

• Chrome - 196.5505CP / Brushed Nickel - 196.5505BN

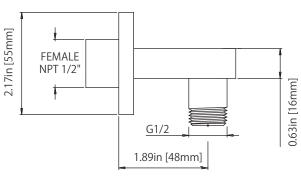
Belgian Mirror Finish

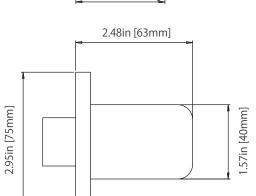


ZeroDrip Technology

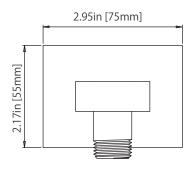


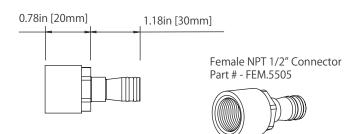
Technical Diagram





0.31in [8mm]









SP.150EM | Easy Maneuver Hose



SPECIFICATIONS:

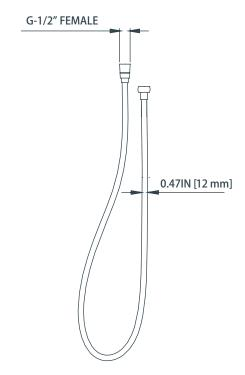
- Stainless steel construction
- G-1/2" connection
- 1.5m length

Legislation Compliance



ZeroDrip Technology



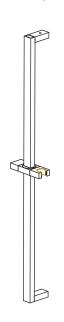






Universal Fixtures

160.601003A | Slide Bar



SPECIFICATIONS:

- Solid Brass Construction
- Easy front of wall installation

Legislation Compliance



ZeroDrip Technology



