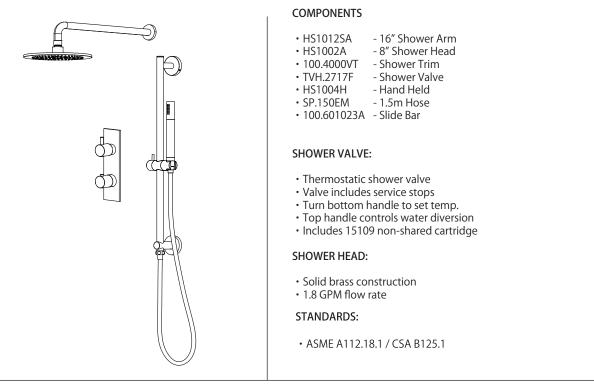




100.7350 | Two Output Shower W/ Rain Head , Hand Held & Slide Bar



See individual component specification sheets on following pages for further details.

Legislation Compliance

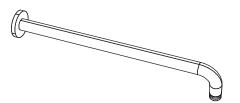








HS1012SA | Round Shower Arm - 400mm - 16"



SPECIFICATIONS:

- Solid Brass Shower Arm
- With Sliding Flange

FAST SHIP FINISHES :

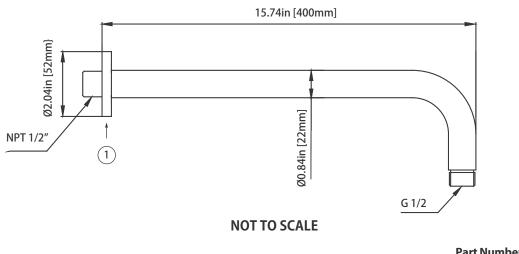
Chrome - HS1012SACP / Brushed Nickel - HS1012SABN

Legislation Compliance





Technical Diagram



Part Number Guide:

1 Flange - HS1002SA-1253CP - Chrome HS1002SA-1253BN - Brushed Nickel



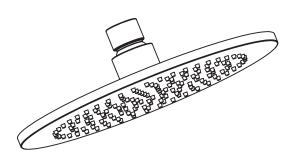




HS1002A | 8" Brass Shower Head

SPECIFICATIONS:

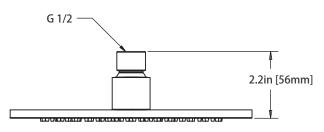
- Solid Brass Shower Head
- · Scrub rubber nozzles to easily clean water sediment
- 1.8 GPM Flow Rate



Legislation Compliance



Technical Diagram

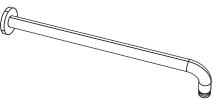


ZeroDrip Technology



MATCHING SHOWER ARMS:

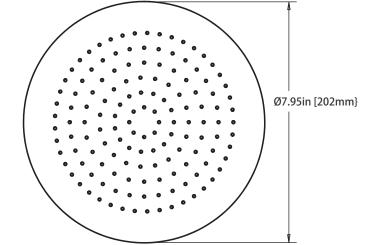
1) HS1012SA (16" Wall Mount Shower Arm)



2) HS1002SA (12" Wall Mount Shower Arm)



3) 100.12CSA (10" Ceiling Mount Shower Arm)



Critical Dimensions in Inches [mm]

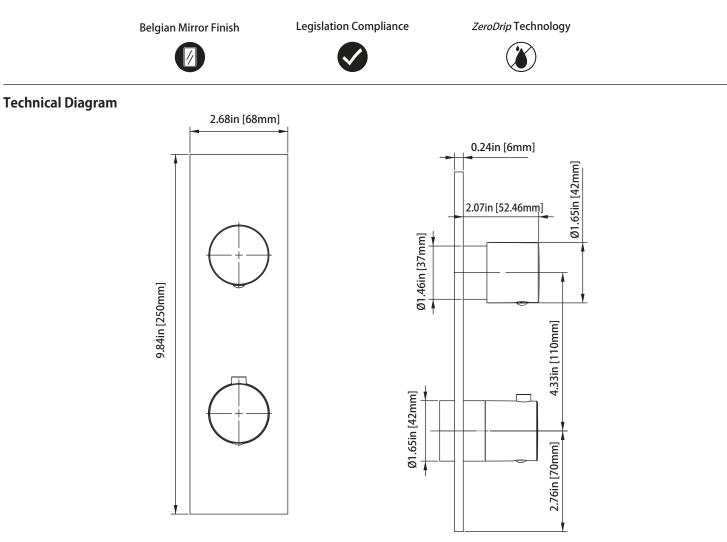




100.4000VT | Thermostatic Shower Trim

SPECIFICATIONS:

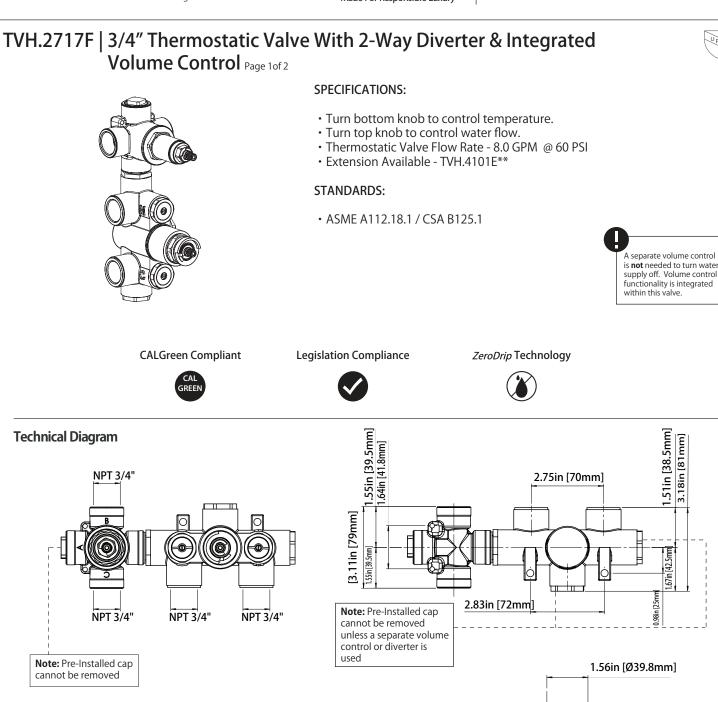
- Solid Brass Construction
- Trim Only Valve Not Included
- Turn bottom handle to control temperature
- Turn top handle to control volume

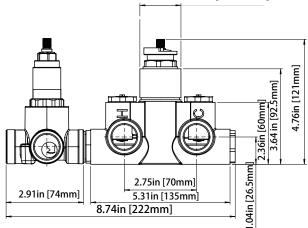






Universal Fixtures





Critical Dimensions in Inches [mm]

www.isenbergfaucets.com

3.18in [81mm]

.67in [42.5mm

TM

UPC







UPC

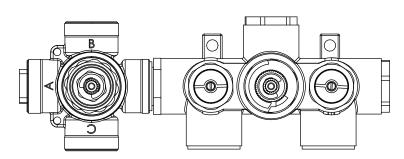
TVH.2717F | 3/4" Thermostatic Valve With 2-Way Diverter & Integrated Volume Control Page 20f 2



Diverter Cartridge # - 15109 (Included)

Total 3 Positions as defined below, with **only** 1 port active at one time.

- Position 0 Off No Water Flow
- Position 1 Output B Activated
- Position 2 Output C Activated



TWO OUPTUT - SHARED PORT OPERATION

Diverter Cartridge # - 15103 (Not Included)

Total 4 Positions as defined below, with 2 ports active at one time.

- Position 0 Off No Water Flow
- Position 1 Output B Activated
- Position 2 Output B+C Activated
- Position 3 Output C Activated

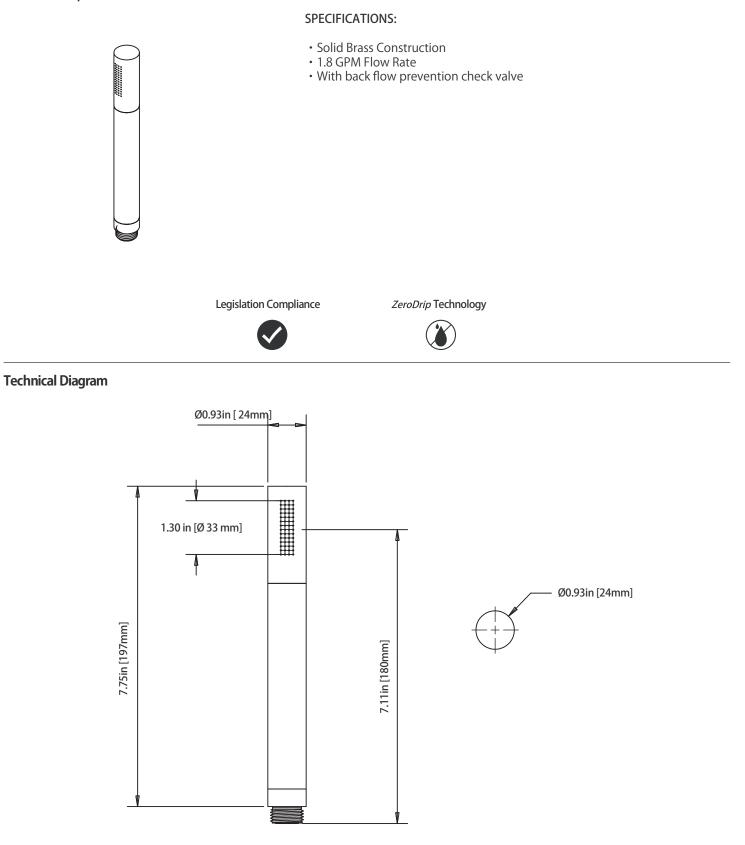






тм

HS1004H | Solid Brass Hand Shower



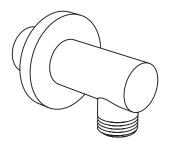






тм

100.5502 | Wall Elbow



SPECIFICATIONS:

- Solid Brass construction
- 1/2" female connection with adjustment
- Includes check valve with back-flow prevention

FAST SHIP FINISHES :

Chrome - 100.5505CP / Brushed Nickel - 100.5505BN

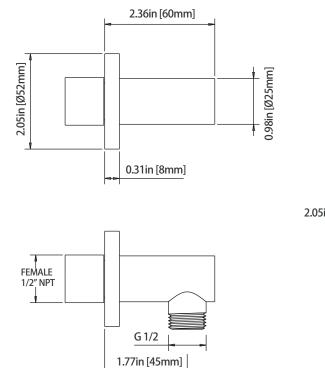
Legislation Compliance

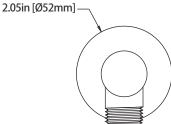




ZeroDrip Technology

Technical Diagram











тм

SP.150EM | Easy Maneuver Hose



- Stainless steel construction
- G-1/2" connection
- 1.5m length

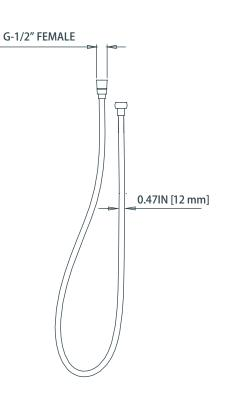
Legislation Compliance





ZeroDrip Technology

Technical Diagram









ТΜ

100.601023A | Slide Bar With Integrated Wall Elbow

