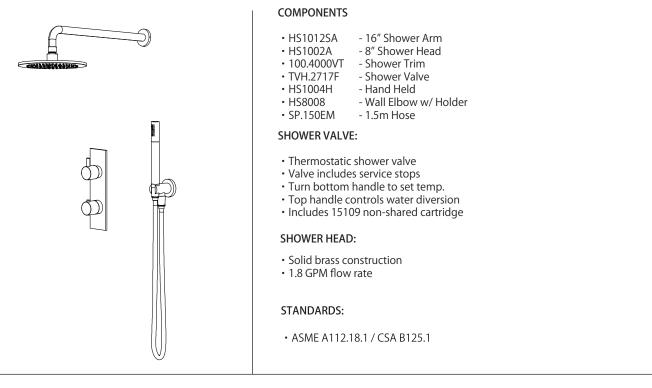


# 100.7250 | Two Output Shower W/ Rain Head & Hand Held



See individual component specification sheets on following pages for further details.

Legislation Compliance

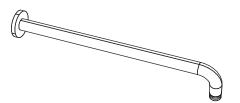








## HS1012SA | Round Shower Arm - 400mm - 16"



#### SPECIFICATIONS:

- Solid Brass Shower Arm
- With Sliding Flange

#### FAST SHIP FINISHES :

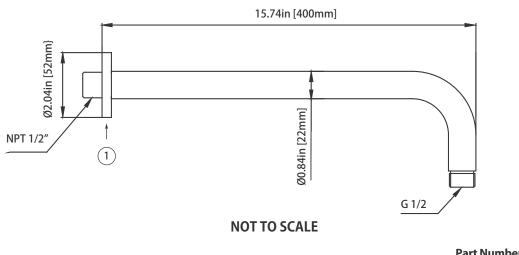
Chrome - HS1012SACP / Brushed Nickel - HS1012SABN

Legislation Compliance

ZeroDrip Technology



**Technical Diagram** 



Part Number Guide:

1 Flange - HS1002SA-1253CP - Chrome HS1002SA-1253BN - Brushed Nickel



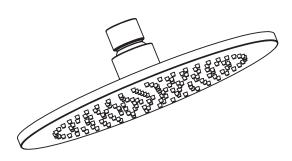




## HS1002A | 8" Brass Shower Head

#### SPECIFICATIONS:

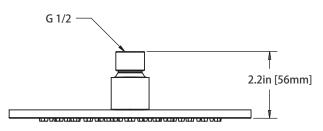
- Solid Brass Shower Head
- · Scrub rubber nozzles to easily clean water sediment
- 1.8 GPM Flow Rate



Legislation Compliance



## **Technical Diagram**

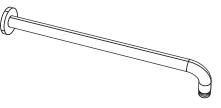


ZeroDrip Technology



#### **MATCHING SHOWER ARMS:**

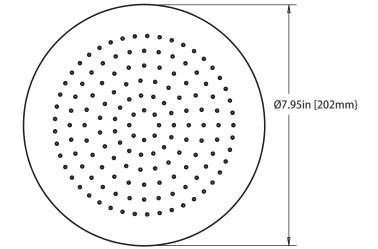
1) HS1012SA (16" Wall Mount Shower Arm)



2) HS1002SA (12" Wall Mount Shower Arm)



3) 100.12CSA (10" Ceiling Mount Shower Arm)



**Critical Dimensions in Inches [mm]** 

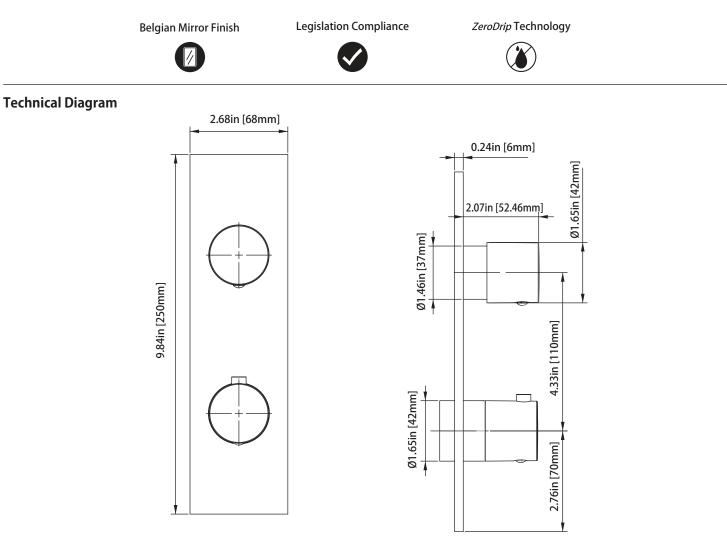




## 100.4000VT | Thermostatic Shower Trim

### SPECIFICATIONS:

- Solid Brass Construction
- Trim Only Valve Not Included
- Turn bottom handle to control temperature
- Turn top handle to control volume







# **Universal Fixtures**





- Turn bottom knob to control temperature.
- Turn top knob to control water flow.
- Thermostatic Valve Flow Rate 8.0 GPM @ 60 PSI
- Extension Available TVH.4101E\*\*

#### STANDARDS:

• ASME A112.18.1 / CSA B125.1



CALGreen Compliant

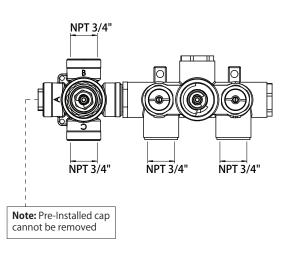
GREEN

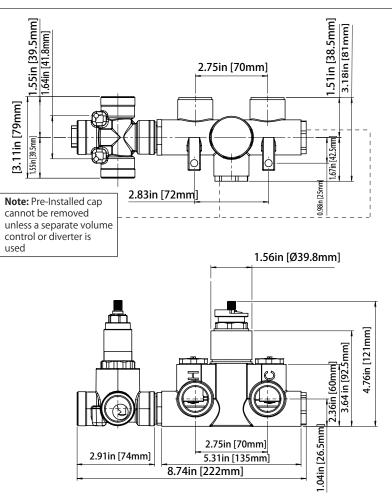


ZeroDrip Technology









www.isenbergfaucets.com

ТΜ

UPC







UPC

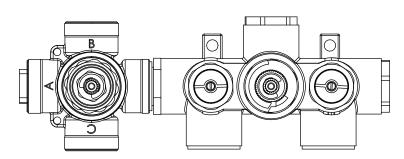
## TVH.2717F | 3/4" Thermostatic Valve With 2-Way Diverter & Integrated Volume Control Page 20f 2



Diverter Cartridge # - 15109 (Included)

Total 3 Positions as defined below, with **only** 1 port active at one time.

- Position 0 Off No Water Flow
- Position 1 Output B Activated
- Position 2 Output C Activated



#### **TWO OUPTUT - SHARED PORT OPERATION**

Diverter Cartridge # - 15103 (Not Included)

Total 4 Positions as defined below, with 2 ports active at one time.

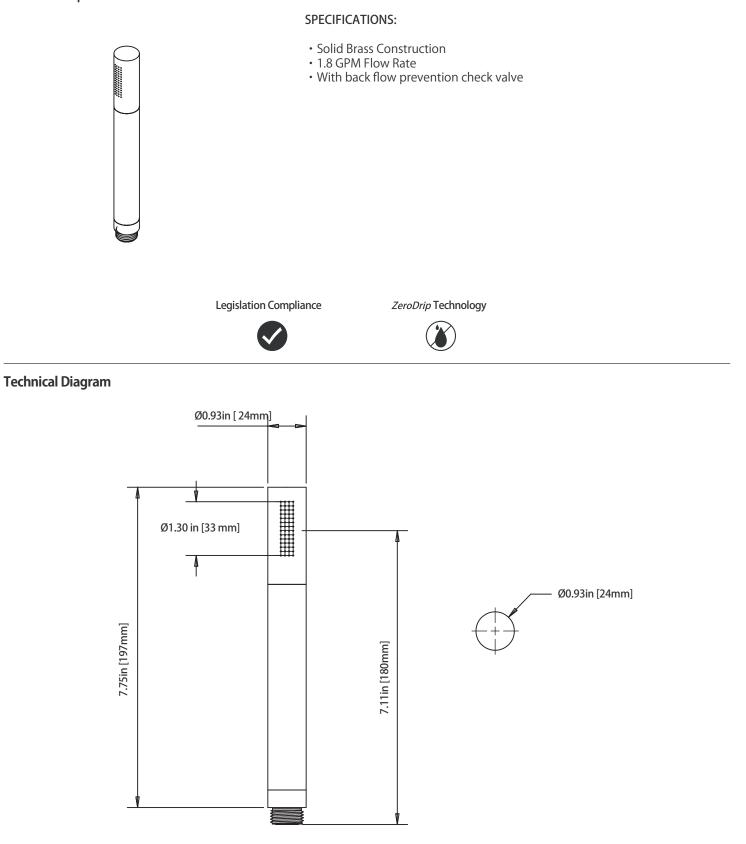
- Position 0 Off No Water Flow
- Position 1 Output B Activated
- Position 2 Output B+C Activated
- Position 3 Output C Activated







## HS1004H | Solid Brass Hand Shower

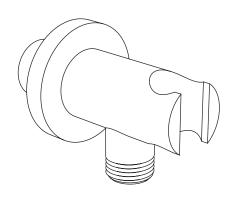








## HS8008 | Wall Elbow With Holder Combo



- SPECIFICATIONS:
- Solid Brass construction
- Includes check valve with back flow prevention.

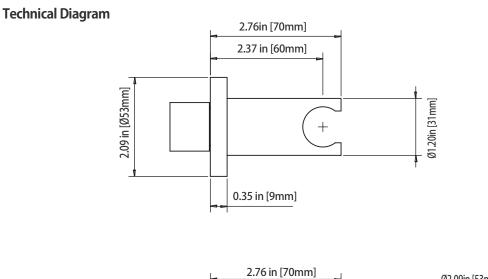
#### FAST SHIP FINISHES :

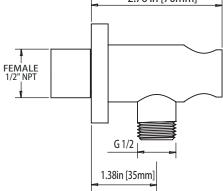
Chrome - HS8008CP / Brushed Nickel - HS8008BN

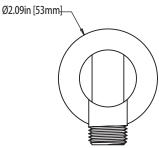
Legislation Compliance









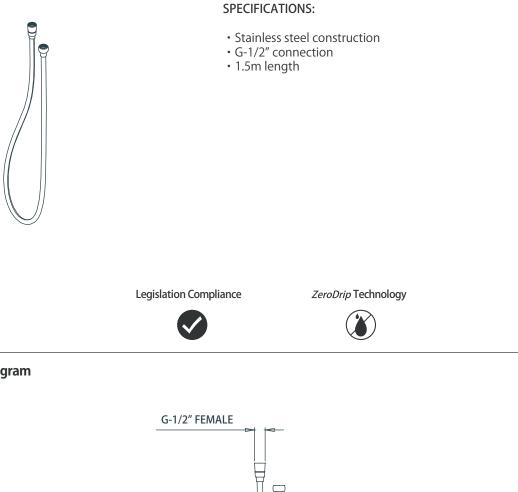








## SP.150EM | Easy Maneuver Hose



0.47IN [12 mm]

**Technical Diagram**